Treatment goal attainment for secondary prevention in coronary patients with or without diabetes mellitus – Polish multicenter study POLASPIRE

Maciej Haberka¹, Piotr Jankowski², Dariusz A. Kosior^{3,4}, Małgorzata Szpakowicz⁵, Karolina Szóstak-Janiak¹, Paweł Kozieł², Agnieszka Krzykwa⁴, Magda Łapińska⁵, Małgorzata Setny⁴, Karol Kamiński⁵, Aldona Kubica⁶, Dirk de Bacquer⁷, Guy de Backer⁷, Kornelia Kotseva⁸, David Wood⁸, Andrzej Pająk⁹, Danuta Czarnecka², Zbigniew Gąsior¹

- ¹Department of Cardiology, School of Health Sciences, Medical University of Silesia, Katowice, Poland
- ²I Department of Cardiology, Interventional Electrocardiology and Hypertension, Institute of Cardiology, Jagiellonian University Medical College, Krakow, Poland ³Mossakowski Medical Research Centre, Polish Academy of Sciences, Warsaw, Poland ⁴Department of Cardiology and Hypertension with the Electrophysiological Lab, Central Research Hospital the Ministry of the Interior and Administration, Warsaw, Poland ⁵Department of Population Medicine and Civilization Diseases Prevention,
- Medical University of Bialystok, Bialystok, Poland

 6Department of Health Promotion, Collegium Medicum, Nicolaus Copernicus University,
 Pudgessas Poland
- Bydgoszcz, Poland ⁷Department of Public Health and Primary Care, Ghent University, Belgium
- ⁸Cardiovascular Medicine, National Heart and Lung Institute, Imperial College London and National Institute of Preventive Cardiology, National University of Ireland-Galway, Galway, Ireland
- ⁹Department of Clinical Epidemiology and Population Studies, Institute of Public Health, Jagiellonian University Medical College, Krakow, Poland

Submitted: 25 July 2019; Accepted: 22 September 2019 Online publication: 23 January 2020

Arch Med Sci 2023; 19 (2): 305–312 DOI: https://doi.org/10.5114/aoms.2020.92558 Copyright © 2020 Termedia & Banach

Abstract

Introduction: Cardiovascular disease is still a leading cause of death in Poland and across Europe. The aim of this study was to assess the attainment of the main treatment goals for secondary cardiovascular prevention in coronary patients with or without diabetes mellitus (DM) in Poland.

Material and methods: The study group included 1026 patients (65.5 \pm 9 y.o.; males: 72%) included at least 6 months after the index hospitalisation for myocardial infarction, unstable angina, elective percutaneous coronary intervention or coronary artery bypass surgery. The target and treatment goals were defined according to the 2016 European Society of Cardiology guidelines on cardiovascular prevention.

Results: Patients with DM (n=332; 32%) were slightly older compared to non-diabetic (n=694) individuals (67.2 ± 7 vs. 64.6 ± 9 years old; p<0.0001). The DM goal was achieved in 196 patients (60%). The rate of primary (LDL: 51% vs. 35%; p<0.0001) and secondary (non-HDL: 56% vs. 48%; p<0.02) goal attainment was higher in DM(+) compared to DM(-) patients. The rate of target blood pressure was lower in DM(+) than in normoglycemic patients (52% vs. 61% at <140/90 mm Hg, p<0.01. As expected, goal achievement of normal weight (9.5% vs. 19%; p<0.0001) and waist circumference (7% vs. 15%; p<0.001) was lower in diabetic patients and the rate of regular physical activity was similar (DM+ 12% vs. DM- 14%; p= ns). Finally, there was no difference in active smokers (DM+ 23% vs. DM- 22%; p= ns).

Corresponding author:

Maciej Haberka MD PhD Department of Cardiology School of Health Sciences Medical University of Silesia 45/47 Ziołowa St. 40-635 Katowice, Poland E-mail: mhaberka@op.pl



Conclusions: Great majority of Polish patients in secondary prevention do not achieve treatment goals. Although lipid goals attainment is better in DM and the rate of smokers is similar, the management of all risk factors needs to be improved.

Key words: mischemic heart disease, coronary artery disease, diabetes, obesity, secondary prevention, goal attainment.

Introduction

Cardiovascular disease (CVD) is still a leading cause of death in Poland and across Europe [1]. Diabetes mellitus (DM) is a main risk factor for coronary artery disease (CAD) [2], which is associated with a more complex multivessel CAD [3] and worse clinical prognosis [4]. Therefore patients with CAD and DM require optimal medical therapy and high rates of treatment goal attainment [5]. Despite recent progress in methods of invasive treatment of CAD and its better availability [6], the 1-year mortality rate following myocardial infarction is still relatively high - 10% [7, 8]. Several studies and registries suggest that more efforts should be made to improve secondary CVD prevention to achieve better control of risk factors and lifestyle modifications [9-12].

The European Society of Cardiology (ESC) published guidelines on CVD prevention in clinical practice in 2016 [5] promoting clinical recommendations and providing target treatment goals. The available data on the recent efficacy of secondary prevention in Poland are scarce and limited to single measures. Therefore, the aim of our study was to provide a comprehensive assessment of the attainment of main treatment goals in secondary prevention in coronary patients with or without DM.

Material and methods

POLASPIRE was a multicenter, cross-sectional study performed among Polish patients from 4 geographical areas (Krakow, Katowice, Bialystok, Warszawa) and 14 departments of cardiology representing various reference levels, including departments within medical universities and secondary care hospitals. The study had two parts performed independently in all departments (2017-2018): retrospective identification of patients (eligibility criteria) from hospital discharge lists of 14 departments and a prospective visit of study patients performed in leading centers of 4 geographical regions. All consecutive patients, men and women (≥ 18 years and < 80 years of age at the time of their index event or procedure) hospitalized more than 6 months earlier in one of the 14 departments for acute myocardial infarction, unstable angina. elective percutaneous coronary intervention (PCI) or coronary artery bypass surgery (CABG) were identified and invited for a study visit. The aim was to obtain prospective survey data on at least

200 patients in each geographical area using similar standardized methods and instruments according to the manufacturer's manual in all centers. All parts of the study were performed by centrally trained research staff. Retrospective data regarding demographic information, clinical diagnoses, CV diseases and risk factors or laboratory tests were obtained from medical records. The study visit provided updated data on CV risk factors, attainment of treatment goals, medications and lifestyle. The visit included an interview with a patient using a detailed questionnaires of the European Action on Secondary Prevention through Intervention to Reduce Events (EUROASPIRE V) registry translated and validated for Poland. Additional available medical records were used for information on CV risk factors and current treatment. Moreover, the following measurements were performed during the visit: office blood pressure (mean value from two measurements), height and weight, waist circumference. Fasting venous blood was drawn for serum glycated hemoglobin (HbA_{1c}), total cholesterol (TCH), high-density lipoprotein (HDL-C), triglycerides (TG) and low-density lipoprotein (LDL-C) was calculated according to Friedewald's formula [13]. Definitions of risk factors and target treatment goals were based on the 2016 European Society of Cardiology guidelines on CVD prevention [5].

The diagnosis of dyslipidaemia was defined as abnormal plasma lipid levels (TCH > 190 mg/dl, LDL cholesterol > 115 mg/dl, TG > 150 mg/dl, HDL cholesterol < 40 mg/dl in men and < 50 mg/dl in women) or prior diagnosis and/or treatment [14]. Overweight was defined as a body mass index (BMI) \geq 25 < 30 kg/m² and obesity as a BMI \geq 30 kg/m². Waist circumference (WC) was measured using a tape applied at the point midway in the mid-axillary line between the lowest rim of the rib cage and the superior iliac crest of the patient standing. Abdominal overweight was defined as a WC of \geq 80 cm for women and ≥ 94 cm for men. Arterial hypertension was defined as systolic blood pressure (SBP) ≥ 140 mm Hg and/or diastolic blood pressure (DBP) ≥ 90 mm Hg. Smoking was defined at the time of interview and physical activity was estimated in an interview-based questionnaire. Chronic kidney disease was included in the patient's characteristics based on a prior diagnosis and/or treatment on the retrospective discharge list from the index hospitalization [15]. Total cholesterol, HDL-C and

TG were analyzed in serum, and HbA_{1c} in whole blood. The main aim and the outcome measure of this analysis was the rate of patients with IHD and DM (known and treated since the index hospitalization) achieving the lifestyle, risk factors and therapeutic targets in comparison with individuals with IHD and not known DM. The study group was divided into two subgroups with (DM+) and without known DM (DM-) based on the retrospective medical records, including the discharge hospital documents (diagnosis and/or treatment).

The following goals were defined according to the 2016 guidelines [5]: controlled DM (HbA $_{1c}$ < 7.0%), lipid primary (LDL < 70 mg/dl) and secondary goal (non-HDL < 100 mg/dl), normal blood pressure (SBP < 140 and DBP < 90 mm Hg for all), normal BMI (20.0–25.0 kg/m), normal WC (women < 80 cm or men < 94 cm), smoking abstinence and regular physical activity with an equivalent of at least intensive activity for 20 min twice a week. The total number of attained goals was the sum of the above defined. An additional result for the attainment of BP target < 140/85 mm Hg was provided in the group with DM.

The coordinators of 4 geographical areas were responsible for obtaining Local Ethics Committees approvals and a written informed consent form was obtained from all the participants and stored in the patient's file.

Statistical analysis

All results presented in the text, tables and figures are expressed as means ± standard deviation or number and percentage. Figure 1 is the exception and presents a box-and-whisker plot with medians, interquartile range and extreme values. The normality of distributions was analyzed using the Kolmogorov-Smirnov test. Baseline clinical parameters and the measures were compared between the subgroups using the t-tests for normally distributed continuous variables (Student's t-test); in case of non-normal distribution, the Mann-Whitney U test was used. The Pearson χ^2 test was applied to all categorical variables. A value p < 0.05was considered statistically significant. Statistical analysis was undertaken using MedCalc software (version 19.0.5, Belgium).

Results

Clinical characteristics in patients with and without diabetes mellitus

The study group included 1026 patients (65.5 ±9 years old, male/female: 72%/28%), who accepted the invitation for the interview and the examination > 6 months after the index hospitalization for acute myocardial infarction (39%), unstable angina (22%), elective percutaneous coronary in-

tervention (35%) or coronary artery bypass surgery (4%). The study group represented a population of a very-high CV risk with several risk factors: dyslipidemia (100%), hypertension (81%), DM (32%), overweight (42.5%), obesity (43%) and active tobacco smoking (31%). Patients with known DM at the index hospitalization were included in the DM(+) group.

Patients DM(+) ($n=332;\ 32\%$) were slightly older compared to DM(–) individuals (67.2 ±7 vs. 64.6 ±9 years; p<0.0001) with similar gender distribution (p=ns). Most patients with DM used oral antihyperglycemic medications (79%) with a minority treated with insulin (10%) or both (11%). The mean number of antihypertensive drugs was significantly increased in patients with DM (DM+ 2.93 ±0.66 vs. DM– 2.54 ±0.8; p<0.0001). The clinical characteristics of the study group based on the retrospective hospital discharge list and medical records with the lipid-lowering treatment are presented in Table I.

There were 44 patients (6.3%) with undiagnosed DM (no DM or antihyperglycemic agents in medical records of the index event). Most of them (41) were diagnosed with DM in the outpatient clinics (oral glucose tolerance test or fasting plasma glucose) and were given oral antihyperglycemic drugs. Moreover, 246 patients (35%) in the DM(–) group had increased fasting plasma glucose at the prospective study visit suggestive of impaired fasting glucose.

Treatment goal attainment

The follow-up visit showed that patients with DM had significantly higher SBP, BMI, WC, TG and lower LDL-C and HDL-C compared to individuals without DM (Table II).

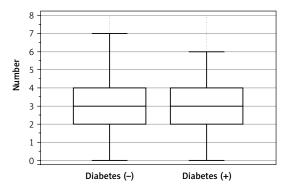


Figure 1. Total number of the main therapeutic goals attained. Box-and-whisker plot showing median, interquartile range (1st and 3rd quartiles) and extreme values. Therapeutic goals: low-density lipoproteins cholesterol < 70 mg/dl; non-high-density lipoprotein < 100 mg/dl, smoking abstinence, blood pressure < 140/90 mm Hg, regular physical activity = at least 20 min twice a week of intensive activity, normal body mass index = 20.0–25.0 kg/m², normal waist circumference – women < 80 cm or men < 94 cm

Table I. Clinical characteristics of study patients with and without diabetes mellitus

Parameter	Ischemic heart disease		
	Diabetes (+) (n = 332)	Diabetes (-) (n = 694)	<i>P</i> -value
Clinical characteristics:			
Patients	332 (32%)	694 (68%)	< 0.0001
Age [years]	67.2 ±7	64.6 ±9	< 0.0001
Males	233 (70%)	499 (72%)	0.6
Dyslipidemia	332 (100%)	694 (100%)	1.0
Hypertension	298 (89.8%)	637 (91.7%)	0.3
Overweight	101 (31%)	303 (43%)	0.0001
Obesity	194 (59%)	260 (37%)	0.0001
Chronic kidney disease	33 (9.6%)	32 (4.6%)	0.002
Lipid-lowering treatment:			
Statins	289 (89%)	623 (90%)	0.6
Atorvastatin	218 (65%)	441 (63%)	0.5
Rosuvastatin	64 (19%)	160 (23%)	0.14
Simvastatin	14 (4.2%)	19 (2.7%)	0.2
Fibrates	19 (5.8%)	17 (2.4%)	0.005
Ezetimibe	7 (2.1%)	20 (2.9%)	0.45

Data are presented as mean \pm SD or No. (%).

Table II. Clinical assessment on follow-up visit in patients with and without diabetes mellitus

Parameter	Ischemic heart disease			
	Diabetes (+) (n = 332)	Diabetes (-) (n = 694)	<i>P</i> -value	
Systolic blood pressure [mm Hg]	138 ±21	132 ±18	< 0.0001	
Diastolic blood pressure [mm Hg]	80 ±12	80 ±10	1.0	
Low-density lipoprotein cholesterol [mg/dl]	79 ±31	86 ±37	0.003	
High-density lipoprotein cholesterol [mg/dl]	47.6 ±14.3	52 ±14.5	< 0.0001	
Triglycerides [mg/dl]	143 ±77	125 ±90	0.002	
Body mass index [kg/m²]	30.1 ±4.6	28.9 ±4.5	0.0001	
Waist circumference [cm]	105.6 ±11.7	100.8 ±13	< 0.0001	

Data are presented as mean \pm SD or No. (%).

The attainment of particular treatment goals is shown in Figure 2. In brief, the glycemic goal was achieved in 196 patients (60%) (Figure 3). The rates of primary (LDL-C: 51% vs. 35%; p < 0.0001) and secondary (non-HDL-C: 56% vs. 48%; p < 0.02) lipid goal attainment were higher in DM(+) compared to DM(-) patients, but they had a smaller proportion of normal TG levels (65% vs. 76%; p < 0.001) (Figure 4). The rate of blood pressure < 140/90 mm Hg was lower in DM(+) than in normoglycemic patients (52% vs. 61%; p < 0.01). When the recommended target for patients with DM was used (< 140/85 mm Hg), the rate of target BP in the DM group was even lower (45%). As expected, goal achievement of normal weight (9.5% vs. 19%; p < 0.0001) and waist circumference (7% vs. 15%; p < 0.001) were lower in diabetic patients. The rate of individuals with regular physical activity was similar and low (DM(+): 12% vs. DM(–): 14%; p = ns). Finally, the proportions of active smokers were comparable but unacceptably high in both groups (DM(+): 23% vs. DM(–): 22%; p = ns) (Figure 2).

The total number of achieved goals was similar between both subgroups (DM(+): 2.56 ± 1.3 vs. DM(-): 2.6 ± 1.2 ; p = 0.6) (Figure 1). However, there was a small difference in total goal achievement among male patients (DM(+): 2.97 ± 4.7 vs. DM(-): 2.77 ± 1.4 ; p < 0.001) with no differences between female groups (DM(+): 2.55 ± 3.2 vs. DM(-): 2.54 ± 1.2 ; p = 0.9).

Figure 5 presents rates of patients of both groups reaching particular number of treatment goals.

Most patients with DM reported having a regular glucose check-up (88%) and a regular BP measure (DM+: 91% vs. DM-: 81%; p < 0.05). Only one-third of patients reported following a specific lipid-lowering diet (DM+: 33% vs. DM-: 28%;

p < 0.05). The particular lipid-lowering treatment is presented in Table I. The proportion of patients who were able to quit smoking just after the in-

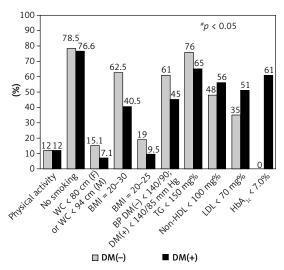


Figure 2. Therapeutic goal achievements in patients with and without diabetes mellitus

dex event was higher in the DM(–) group (DM+: 28.5% vs. 36.6%; p < 0.05).

The proportion of patients who attempted to attain their weight was higher in DM patients (DM(+): 67.8% vs. DM(-): 60%; p = 0.01) and that of individuals who attempted to lose weight was

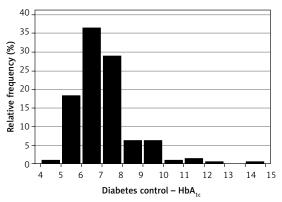


Figure 3. Diabetes control: HbA_{1c} in patients with diabetes mellitus with the relative frequency in the study group

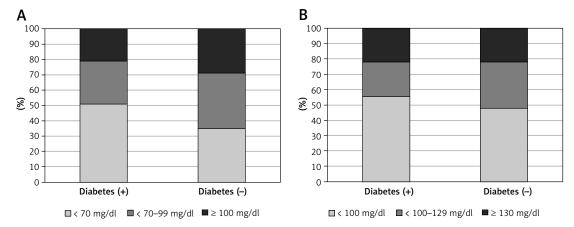


Figure 4. Proportion of patients with and without diabetes mellitus reaching different target goals of low-density lipoprotein cholesterol (A) and non-high-density lipoprotein cholesterol (B)

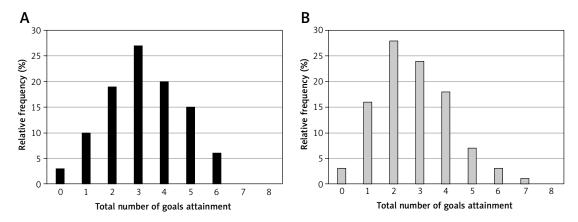


Figure 5. Total number of therapeutic goals attained in patients with (A) and without (B) diabetes mellitus. Therapeutic goals: low-density lipoproteins cholesterol < 70 mg/dl; non-high-density lipoprotein < 100 mg/dl, smoking abstinence, blood pressure < 140/90 mm Hg, regular physical activity = at least 20 min twice a week of intensive activity, normal body mass index = 20.0-25.0 kg/m², normal waist circumference – women < 80 cm or men < 94 cm and HbA $_{1c}$ < 7.0% for patients with diabetes mellitus

similar in both groups (DM(+): 37.6% vs. DM(-): 33%; p = 0.15). The proportion of patients reporting engagement in physical activity aimed at weight loss was low and similar between both subgroups (DM(+): 21% vs. DM(-): 20.5%; p = 0.85).

Discussion

Our study of goal attainment in coronary patients with or without DM provided several important findings. First, despite a very high CV risk, the mean number of achieved goals was low in patients with and without DM. Second, diabetic or lipid goals revealed moderate rates of attainment in subjects with DM. Third, BMI, WC and physical activity revealed poor control, especially in DM patients. Fourth, about 6% (44 patients) of participants had previously undetected DM. Finally, drug therapies of dyslipidemia and DM are not optimal and need to be improved.

We present the most recent and comprehensive findings on the attainment of therapeutic goals in Polish patients since the ESC 2016 guidelines [5].

Our study sample was a relatively large group of patients with myocardial infarction or PCI as major index events. Patients with DM constituted one third of all individuals, with slightly higher mean age, similar gender distribution and significantly increased rates of obesity and CKD compared to non-DM patients. The great majority of patients with DM were treated with oral antihyperglycemic medication, but the target HbA_{1c} was reached in only 60%. Twenty-nine percent of all participants in the recent EUROASPIRE-V registry (EAV) [9] had DM with a higher rate in insulin treatment (EAV: 32%) and slightly lower rate of patients with HbA_{1c} target (54%).

There were 6.3% of patients with undetected DM during the index event hospitalization, which was mostly diagnosed in ambulatory outpatients. This screening failure was a cause of delay in diagnosis and more intensive treatment or lifestyle modifications. Moreover, one-third of patients in the DM(-) group had increased fasting plasma glucose at the prospective visit, suggesting a pre-diabetes state. This is even more interesting and important as those individuals would need intensive lifestyle modification to prevent or delay development of DM. Given that most patients in both groups had overweight or obesity and did not reach the recommended physical activity target, it is very probable that a considerable number of those patients will develop DM in the future. Undetected pre-diabetes or DM is guite common in patients with IHD [16] and it is associated with an unfavorable prognosis [17]. HbA_{1c} is a test historically used for glycemic control, which helps to identify individuals with increased risk of microvascular complications [18].

The target BP was achieved in less than half of the patients with DM in spite of more intensive antihypertensive therapy. Additionally, the rates of CKD and obesity were significantly higher in patients with DM compared to non-DM patients. It suggests that hypertension is more advanced and difficult to control compared to normoglycemic patients [19, 20].

The rates of primary and secondary lipid goal attainment were significantly higher in patients with DM compared to non-DM subjects. Still, the LDL target was achieved only in one in two (DM+) or three (DM-) patients. There were no differences in statin use between the two groups. In spite of a very high CV risk of all patients, rosuvastatin was used only in one fifth of patients and atorvastatin was the most popular lipid-lowering drug. The prevalence of ezetimibe was very low in both subgroups and fibrates were used more frequently in DM. Finally, the rate of hypertriglyceridemia was higher in patients with DM. Only 1 in 3 patients used a specific lipidlowering diet with a slightly better rate among diabetic patients. Those findings are consistent with previous reports on the mechanisms of dyslipidemia in DM [21]. Obesity and DM are associated mainly with harmful changes in the quality (not the quantity) of LDL particles and higher levels of triglycerides [22]. This may explain better rates of LDL-C and non-HDL-C goal attainment in patients with DM, while scheduled lipid-lowering therapy was similar between both subgroups. Another potential explanation could be better real compliance of individuals with DM to medical recommendations. In the EAV study, the rates of LDL goal achievement in all participants (29%) and patients with DM (39%) were even worse compared to our study groups [9]. Moreover, the results of the EA-IV [23] focused on patients with a previously known DM showed a similar attainment of BP target < 140/ 90 mm Hg (53%), HbA_{1c} goal (53%) but significantly lower rate of LDL-C goal achievement (28%).

As expected, the rates of lifestyle goal attainment were alarming in both groups, especially in subjects with DM. An unhealthy lifestyle is a major risk factor for the development of DM [24]. Most patients reported making an attempt to maintain their weight target, but only one third of both subgroups reported aiming at weight loss. The number of patients reporting engagement in physical activity in order to lose weight was very small and similar in both subgroups. The rates of overweight and obesity in our study group with DM were higher compared to the overall rates in EAV (overweight 44%, obesity 38%) [9]. Although patients with an early stage of obesity without vascular or metabolic complications may have similar prognosis to non-obese individuals [25], obesity is the most important factor leading to DM.

Our study provided the most recent results on a real-life therapeutic effects in secondary prevention among Polish patients. The main strength of our multicenter study is that it was performed in cardiac centers of various reference levels using standardized interviews rather than retrospective medical records only. The survey was extensive and comparable with results of a large cross-sectional EAV study [9].

The final list of medical centers enrolling patients did not cover all the regions of Poland and therefore we cannot state that it was a nationwide epidemiologic study representative for Poland. All the participants were volunteers in a prospective visit and survey of their cardiovascular health. This is an obvious bias as the study group consisted of patients with an interest in CV prevention, suggesting that our results on therapeutic goal attainment in everyday practice might be even worse. Moreover, our invitation was limited only to patients hospitalized due to acute coronary syndrome or a revascularization procedure. Moreover, patients at higher risk who died within the first months after hospitalization might have presented even worse attainment of therapeutic goals. The retrospective data on study patients is based on medical records with all their imperfections, including the diagnosis of DM and the primary allocation to one of the subgroups. For the same reason we do not have patients' HbA1c taken in the index hospitalization (not performed routinely), which would be used for a comparison with a prospective test. For logistic reasons, we did not perform OGTT at the prospective visit in all patients, which limits our knowledge on the current glucose state in the subgroup without DM.

In conclusion, this study provides the most recent and comprehensive results on secondary prevention among Polish coronary patients. A great majority of patients with DM in secondary prevention do not achieve treatment goals, particularly regarding lifestyles. Although lipid goal attainment is better in DM, the management of all risk factors needs to be improved. Routine screening for DM in coronary patients without known DM should become routine. Patients with DM need more intensive DM treatment as only 60% reached the diabetic goal. Smoking, obesity and low physical activity are the most important adverse lifestyles to be improved in both patients with and without DM.

Conflict of interest

The authors declare no conflict of interest.

References

1. Wilkins E, Wilson L, Wickramasinghe K, et al. European Cardiovascular Disease Statistics 2017. Brussels: European Heart Network; 2017.

- Center for Disease Control and Prevention. National diabetes fact sheet: national estimates and general information on diabetes and prediabetes in the United States, 2011. Atlanta, GA: US Department of Health and Human Services, Centers for Disease Control and Prevention; 2011. www.cdc.gov/diabetes/pubs/pdf/ndfs_ 2011.pdf (Accessed: May 2019).
- Norhammar A, Malmberg K, Diderholm E, et al. Diabetes mellitus: the major risk factor in unstable coronary artery disease even after consideration of the extent of coronary artery disease and benefits of revascularization. J Am Coll Cardiol 2004; 43: 585-91.
- 4. De Bacquer D, De Smedt D, Kotseva K, et al. Incidence of cardiovascular events in patients with stabilized coronary heart disease: the EUROASPIRE IV follow-up study. Eur J Epidemiol 2019; 34: 247-58.
- 5. Piepoli MF, Hoes AW, Agewall S, et al. 2016 European Guidelines on cardiovascular disease prevention in clinical practice: The Sixth Joint Task Force of the European Society of Cardiology and Other Societies on Cardiovascular Disease Prevention in Clinical Practice (constituted by representatives of 10 societies and by invited experts) developed with the special contribution of the European Association for Cardiovascular Prevention & Rehabilitation (EACPR). Eur Heart J 2016; 37: 2315-81.
- Kleczyński P, Siudak Z, Dziewierz A, et al. The network of invasive cardiology facilities in Poland in 2016 (data from the ORPKI Polish National Registry). Kardiol Pol 2018: 77: 805-7.
- Gierlotka M, Zdrojewski T, Wojtyniak B, et al. Incidence, treatment, in-hospital mortality and one-year outcomes of acute myocardial infarction in Poland in 2009-2012 – nationwide AMI-PL database. Kardiol Pol 2015; 73: 142-58.
- Jankowski P, Gąsior M, Gierlotka M, et al. Coordinated care after myocardial infarction. The statement of the Polish Cardiac Society and the Agency for Health Technology Assessment and Tariff System. Kardiol Pol 2016; 74: 800-11.
- Kotseva K, De Backer G, De Bacquer D, et al. Lifestyle and impact on cardiovascular risk factor control in coronary patients across 27 countries: results from the European Society of Cardiology ESC-EORP EUROASPIRE V registry. Eur J Prev Cardiol 2019; 26: 824-35.
- Jankowski P, Czarnecka D, Badacz L, et al. Practice setting and secondary prevention of coronary artery disease. Arch Med Sci 2018; 14: 979-87.
- 11. Kotseva K, De Bacquer D, Jennings C, et al. Time trends in lifestyle, risk factor control, and use of evidence-based medications in patients with coronary heart disease in Europe: results from 3 EUROASPIRE Surveys, 1999–2013. Glob Heart 2017; 12: 315-22.
- 12. Jernberg T, Hasvold P, Henriksson M, et al. Cardiovascular risk in post-myocardial infarction patients: nationwide real world data demonstrate the importance of a longterm perspective. Eur Heart J 2015; 36: 1163-70.
- 13. Vujovic A, Kotur-Stevuljevic J, Spasic S, Bujisic N, Martinovic J, Vujovic M. Evaluation of different formulas for LDL-C calculation. Lipids Health Dis 2010; 9: 27-36.
- 14. Reiner Z, Catapano AL, De Backer G, et al. ESC/EAS Guidelines for the management of dyslipidaemias: the Task Force for the management of dyslipidaemias of the European Society of Cardiology (ESC) and the European Atherosclerosis Society (EAS). Eur Heart J 2011; 32: 1769-818.
- 15. Kidney Disease: Improving Global Outcomes (KDIGO) CKD Work Group. KDIGO clinical practice guideline for

- the evaluation and management of chronic kidney disease. Kidney Int Suppl 2013; 3: 1-150.
- 16. Norhammar A, Tenerz A, Nilsson G, et al. Glucose metabolism in patients with acute myocardial infarction and no previous diagnosis of diabetes mellitus: a prospective study. Lancet 2002; 359: 2140-4.
- 17. Tamita K, Katayama M, Takagi T, et al. Impact of newly diagnosed abnormal glucose tolerance on long-term prognosis in patients with acute myocardial infarction. Circ J 2007; 71: 834-41.
- 18. International Expert Committee report on the role of the A1C assay in the diagnosis of diabetes. Diabetes Care 2009; 32: 1327-34.
- 19. Haberka M, Stolarz-Skrzypek K, Biedroń M, et al. Obesity, visceral fat and hypertension-related complications. Metab Syndr Relat Disord 2018; 16: 521-9.
- 20. Hall JE, do Carmo JM, da Silva AA, Wang Z, Hall ME. Obesity, kidney dysfunction and hypertension: mechanistic links. Nat Rev Nephrol 2019; 15: 367-85.
- 21. Grundy SM. Small LDL, atherogenic dyslipidemia and the metabolic syndrome. Circulation 1997; 95: 1-4.
- 22. Haberka M, Okopień B, Gąsior Z. Obesity, ultrasound indexes of fat depots and lipid goal attainment in patients with high and very high cardiovascular risk: a novel approach towards better risk reduction. Nutr Metab Cardiovasc Dis 2016; 26: 123-33.
- 23. Gyberg V, De Bacquer D, De Backer G, et al. Patients with coronary artery disease and diabetes need improved management: a report from the EUROASPIRE IV survey: a registry from the EuroObservational Research Programme of the European Society of Cardiology. Cardiovasc Diabetol 2015; 14: 133.
- 24. Khavandi K, Amer H, Ibrahim B, Brownrigg J. Strategies for preventing type 2 diabetes: an update for clinicians. Ther Adv Chronic Dis 2013; 4: 242-61.
- 25. De Lorenzo A, Carazza M, Lima R. All-cause mortality of metabolically healthy or unhealthy obese: risk stratification using myocardial perfusion imaging. Arch Med Sci Atheroscler Dis 2018; 3: e90-5.